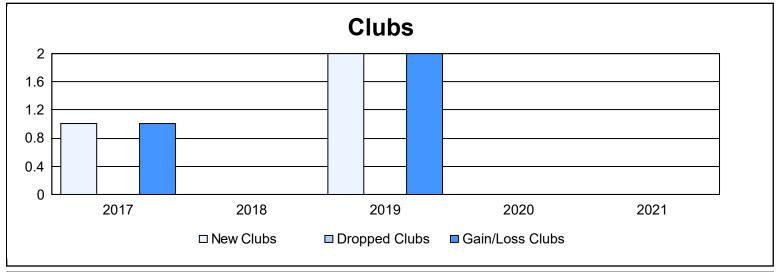
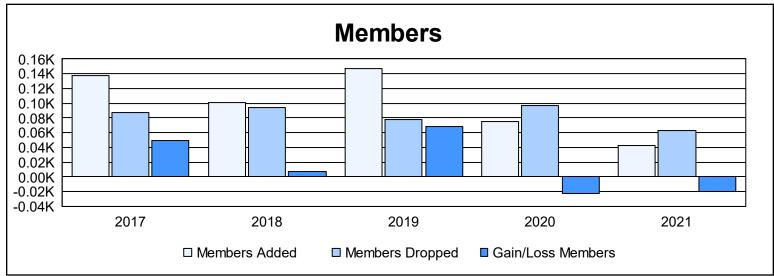
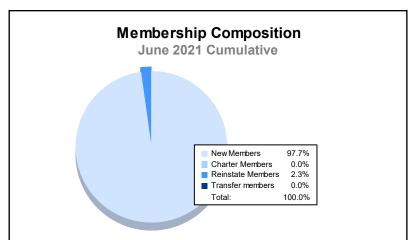
District 111NW As of June 2021 Cumulative

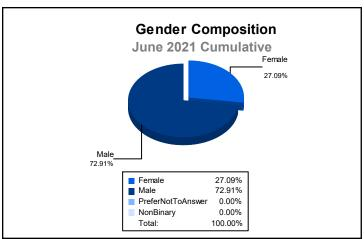
Year	New Clubs	Dropped Clubs	Gain/ Loss Clubs	New Members	Charter Members	Reinstate Members	Transfer Members	Total Member Added	Total Members Dropped	Gain/ Loss Members
2016-2017	1	0	1	109	22	1	5	137	87	50
2017-2018	0	0	0	95	0	1	5	101	94	7
2018-2019	2	0	2	91	43	2	11	147	78	69
2019-2020	0	0	0	67	0	0	8	75	97	-22
2020-2021	0	0	0	42	0	1	0	43	63	-20
Average	1	0	1	81	13	1	6	101	84	17





MBR0065 Page 1 of 2 5/10/2022 2:55:53AM





MBR0065 Page 2 of 2 5/10/2022 2:55:53AM